GS2510 / GS2700





GS2510 / GS2700 Sewing Machines

Traditional metal chassis sewing machines featuring utility and decorative stitches. Ideal for dress making and basic alterations.

- Top load bobbin
- Built-in needle threader
- Automatic button hole
- Instructional DVD

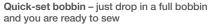






Features at a glance	GS2510	GS2700
Built-in stitches	25	27
Automatic needle threader	✓	✓
Quick set bobbin	✓	✓
LED light	✓	✓
Stitch length control	✓	✓
Stitch width control	×	✓
Automatic button hole	4 step	1 step
Drop feed	×	×
Free arm	✓	✓
Maximum stitch width	5mm	5mm
Maximum stitch length	4mm	4mm
Instructional DVD	✓	✓

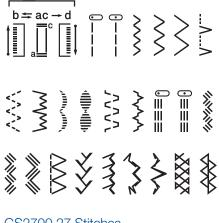







Easy automatic needle threading


GS2510 25 Stitches



GS2700 27 Stitches



Wide range of optional accessories available including quilting feet, etc.







Brother International (NZ) Ltd

27 Matarawa Place, Tauriko, Tauranga 3171, New Zealand 0800 329 111 | www.brother.co.nz